

Vulnerable Seniors

SPOTLIGHT ON NORTH VANCOUVER



HOUSING & INCOME | HEALTH & WELLNESS

MIGRATION

LANGUAGE

Seniors Population

27% increase in the number of seniors



Between 2001 - 2011, the seniors population increased from 15,620 to **19,850** seniors.

Unaffordable Housing



1/4 senior households spend 30% or more of their income on housing. Between 2006 - 2011, this number rose from 2,875 to **3,050** seniors.

6% increase in seniors at risk of losing their homes

Aging Seniors

67% increase in number of seniors over 100 years of age



Between 2001 - 2011, the number of people over the age of 100 increased from 15 to 25 seniors.

North Vancouver

Lone Seniors

increase in seniors who lived alone





Between 2001-2011, the number of seniors living alone increased from 4,410 to **5,345** seniors.

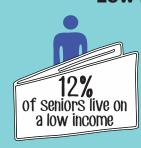
Housing Waitlists



Between 2009 - 2012, the number of seniors and persons with disabilities (PWD) on BC Housing's social housing waitlist increased from 157 to **254** people.

62% increase in seniors & PWD on social housing wait lists

Low Income



In 2011, **2,005** seniors lived on a low income. Seniors living alone had after-tax incomes of approximately \$19,500 or less. Seniors living in couples had after-tax incomes of approximately \$27,250 or less.

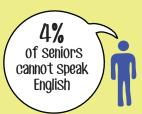
Health Concerns



ninal Ave

In 2011, the North Shore/ Coast Garibaldi Health Service Delivery Area found that 20% of seniors had perceived their health as fair to poor.

Non-English Speaking



Between 2001-2011, the number of seniors who could not speak English increased from 590 to **750** seniors.

27% increase in seniors who could not speak **English**

For data source information, see data source

Souve

sheet.

99

Senior Newcomers





Between 2000 - 2010, **420** new immigrant seniors settled in North Vancouver.

Seymour pyd

xford St Dundas St

Hastings St (7A

Union St

Parker St

Canada Vvay

Frances St

ert St

der St


orgia

Pandora St

William St

Main St

First Languages Other Than English



In 2011, German (1,090) and Farsi (870) were the most commonly spoken languages among seniors other than English



